CREATING PERFECT HARMONY

flair

SINCE 1952





CREATING PERFECT HARMONY



#### PRODUCT DESIGN AWARD WINNER

Flair are proud to have received the Good Design Award accolade in recognition of the ILI shower door collection.

The Good Design Award is a seal of global design excellence and a testimony to our passion for product quality and innovation.

# THE ILI® COLLECTION

At Flair we understand that our customers have an ever demanding daily routine. Be it first thing in the morning or as you finish the day, a shower has the power to lift your spirits, calm the mind and invigorate.

Designed to fit perfectly into your bathroom routine, the robust design of the ILI collection is coupled with clever functional innovations that will ensure long lasting high performance. The uniquely crafted handle is beautifully precise and features a cleverly integrated towel hook. Smooth sleek handle curvature creates a truly ergonomic and tactile experience for the user. The minimalist profiles and curved hinges complement the ILI handle design, creating an elegantly contemporary aesthetic.

The stylish yet functional simplicity throughout the ILI range embodies **Design with Purpose**, a concept which lies at the heart of the ILI collection.

As you explore the ILI catalogue, we hope you are captivated by every detail.






#### VISIONARY INNOVATIONS

DOUBLE WHEEL ROLLER, CHROME PLATED DOOR STOPS & SILENT ROLLER TRACK





UNIQUELY CRAFTED ILI HANDLE WITH INTEGRATED ROBE HOOK





SOFTLY CURVED ILI HINGE DESIGN

TECHNICAL INNOVATIONS



PATENTED CLICK FIT SYSTEM



ULTRA CLEAR PVC BOTTOM SEAL



SILENT WHEEL TRACK

# FUNCTIONAL DETAILS



1950mm HIGH SHOWER DOORS



VISUALLY ATTRACTIVE ULTRA CLEAR PVC DOOR SEALS



6MM TOUGHENED SAFETY GLASS THICKNESS, CERTIFIED TO EN12150



SEAMLESS INTERIOR COVER STRIPS CONCEAL ALL FIXATION POINTS INTERNALLY



25MM ADJUSTMENT ON EACH WALL PROFILE



INNOVATIVE PRESS FIT SEAL DESIGN FOR EASE OF INSTALLATION



PRECISELY CRAFTED SOLID CHROME PLATED ILI HANDLES THAT FEATURE AN INTEGRATED ROBE HOOK DESIGN



PRE ASSEMBLED DOOR FRAME ON BIFOLD & HINGE DOOR -FOR EASE OF INSTALLATION



CLEARVUE IS A HYDROPHOBIC GLASS COATING THAT RESISTS THE BUILD UP OF LIMESCALE AND GRIME ON THE GLASS SURFACE



SUITABLE FOR INSTALLATION



SILENT WHEEL ROLLER MECHANISM



ULTRA SLIM COVER CAP DESIGN FOR A SLEEK AND MODERN DOOR AESTHETIC



SUPERIOR QUICK RELEASE DOUBLE WHEEL ROLLERS WITH STAINLESS STEEL BEARINGS



LIFETIME GUARANTEE



ALL ILI DOOR STYLES ARE FULLY REVERSIBLE FOR LEFT OR RIGHT HAND INSTALLATION



SUITABLE FOR WETROOM AND SHOWER TRAY INSTALLATION



# DESIGN WITH PURPOSE



#### MAGNETIC BIFOLD LINKAGE SYSTEM

The ILI Bifold door features an aesthetically pleasing functional magnetic system which ensure the smoothest of motion as the door functions. The beautifully curved hinge aligns with the design of ILI.

#### CONCEALED LONG DOOR STOP

A concealed long door stop system gives ILI sliding doors a controlled and gentle closing action. Double rollers with stainless steel ball bearings deliver an effortless sliding experience as the door glides along an innovative silent wheel track system.








#### PATENTED CLICK FIT ASSEMBLY SYSTEM

With our installers in mind, Flair have designed ILI with a patented "Click Fit" Assembly System.

This revolutionary assembly mechanism is screw free and ensures each door can be installed easily and securely.


The tapered dovetail joint locks securely into position, giving a seamless connection between the vertical and horizontal profiles. This pioneering installation system ensures maximum structural integrity within every door and makes ILI the shower door of choice for the busiest of bathrooms.

(European Patent No 3730017)



## CONCEPT PROTOTYPE ILI

10



# THE ILI® COLLECTION



#### BIFOLD DOOR

The space saving ILI Bifold door is perfect for use in smaller bathrooms or where space is restricted.

With flexibility in mind, the door opens in to create optimal access. The innovative magnetic closing mechanism creates seamless functionality. The ILI range comes with a reassuring lifetime guarantee.

#### DOOR SIZE OPTIONS

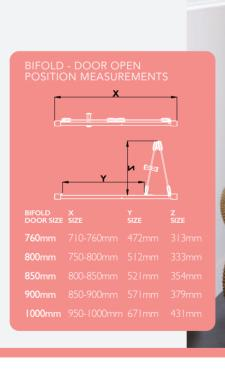
PRODUCT DESCRIPTION	ADJUSTME MIN	MAX	ACCESS	CODE
Bifold Door 760mm	710mm	760mm	472mm	ILIBF76SC
Bifold Door 800mm	750mm	800mm	512mm	ILIBF80SC
Bifold Door 850mm	800mm	850mm	521mm	ILIBF85SC
Bifold Door 900mm	850mm	900mm	571mm	ILIBF90SC
Bifold Door 1000mm	950mm	1000mm	671mm	ILIBF100SC

#### SIDE PANEL OPTIONS

PRODUCT DESCRIPTION	ADJUSTMI MIN		CODE
Side Panel 700mm	665mm	690mm	ILISP70SC
Side Panel 760mm	725mm	750mm	ILISP76SC
Side Panel 800mm	765mm	790mm	ILISP80SC
Side Panel 900mm	865mm	890mm	ILISP90SC
Side Panel 1000mm	965mm	990mm	ILISP100SC

#### COMPENSATING BAR

PRODUCT DESCRIPTION	COLOUR	CODE
Compensating Bar 25mm	Silver	ILICB25SC















































#### SLIDER DOOR

ILI Sliding Doors have been designed to seamlessly blend form and function.

A soft close mechanism and silent wheel roller mechanism deliver smooth and gently controlled opening and closing. Slim profiles and 6mm toughened safety glass also combine to provide a sleek and contemporary finish.

#### DOOR SIZE OPTIONS

PRODUCT DESCRIPTION	ADJUSTME MIN	NT SIZE MAX	ACCESS	CODE
Slider Door 1100mm	1050mm	1100mm	420mm	ILISA I 10SC
Slider Door 1200mm	1150mm	1200mm	470mm	ILISA I 20SC
Slider Door 1250mm	1200mm	1250mm	495mm	ILISA I 25SC
Slider Door 1300mm	1250mm	1300mm	520mm	ILISA I 30SC
Slider Door 1400mm	1350mm	1400mm	570mm	ILISA I 40SC
Slider Door 1500mm	1450mm	1500mm	570mm	ILISA I 50SC
Slider Door 1600mm	1550mm	1600mm	570mm	ILISA I 60SC
Slider Door 1700mm	1650mm	1700mm	570mm	ILISA 170SC

#### SIDE PANEL OPTIONS

PRODUCT DESCRIPTION	ADJUSTMI MIN	ENT SIZE MAX	CODE
Side Panel 700mm	665mm	690mm	ILISP70SC
Side Panel 760mm	725mm	750mm	ILISP76SC
Side Panel 800mm	765mm	790mm	ILISP80SC
Side Panel 900mm	865mm	890mm	ILISP90SC
Side Panel 1000mm	965mm	990mm	ILISP100SC

#### COMPENSATING BAR

PRODUCT DESCRIPTION	COLOUR	CODE
Compensating Bar 25mm	Silver	ILICB25SC




















































#### HINGE DOOR

The stylish yet functional simplicity of the ILI Hinge door enables it to enhance any bathroom.

Elegantly curved hinges and seamless cover strip create a sleek aesthetic to the door.

#### DOOR SIZE OPTIONS


PRODUCT DESCRIPTION	ADJUSTME MIN	NT SIZE MAX	ACCESS	CODE
Hinge Door 760mm	710mm	760mm	600mm	ILIHD76SC
Hinge Door 800mm	750mm	800mm	640mm	ILIHD80SC
Hinge Door 850mm	800mm	850mm	690mm	ILIHD85SC
Hinge Door 900mm	850mm	900mm	740mm	ILIHD90SC
Hinge Door 1000mm	950mm	1000mm	840mm	ILIHD I 00SC

#### SIDE PANEL OPTIONS

PRODUCT DESCRIPTION	ADJUSTMI MIN	ENT SIZE MAX	CODE
Side Panel 700mm	665mm	690mm	ILISP70SC
Side Panel 760mm	725mm	750mm	ILISP76SC
Side Panel 800mm	765mm	790mm	ILISP80SC
Side Panel 900mm	865mm	890mm	ILISP90SC
Side Panel 1000mm	965mm	990mm	ILISP100SC

#### COMPENSATING BAR

PRODUCT DESCRIPTION	COLOUR	CODE
Compensating Bar 25mm	Silver	ILICB25SC

































#### ONE DOOR SLIDING QUADRANT & OFFSET QUADRANT

The ILI One Door Quadrant and Offset Quadrant are perfectly shaped to make the most out of a corner showering space.

Incorporating the visionary innovations that run throughout the ILI range, quadrants provide incredibly smooth opening and closing thanks to our silent wheel roller mechanism.

#### DOOR SIZE OPTIONS

PRODUCT DESCRIPTION	ADJUSTMENT MIN	SIZE MAX	ACCESS	CODE
One Door Quadrant 900mm	870-895mm	870-895mm	485mm	ILICOQ90SC
One Door Offset Quadrant 800 x 1000mm	770-795mm	970-995mm	436mm	ILICOQ80X100SC
One Door Offset Quadrant 800 x 1200mm	770-795mm	1170-1195mm	436mm	ILICOQ80X120SC
One Door Offset Quadrant 900 x 1200mm	870-895mm	1170-1195mm	485mm	ILICOQ90X120SC



CRAFTED ILI HANDLE WITH INTEGRATED ROBE HOOK FEATURE



























ONE DOOR OFFSET SLIDING QUADRANT













HINGED OFFSET QUADRANT -OFFSET QUADRANT DOOR MUST HINGE FROM THE LONG SIDE

# HINGED QUADRANT

#### HINGED QUADRANT & HINGED OFFSET QUADRANT

The ILI Hinged One Door Quadrant and Offset Quadrant incorporate sweeping glass to make the boldest of statements.

Cleaning is made easy with Clear-Vue coating on the glass, elegantly curved hinges and finished with a seamless cover strip.

#### DOOR SIZE OPTIONS

PRODUCT DESCRIPTION	ADJUSTMENT S MIN	MAX	ACCESS	CODE
Hinge Quadrant 900mm	870-895mm	870-895mm	585mm	ILIHQ90SC
Hinge Offset Quadrant 800 × 1200mm	770-795mm	1170-1195mm	585mm	ILIHQ80X120SC
Hinge Offset Quadrant 900 x 1200mm	870-895mm	1170-1195mm	585mm	ILIHQ90X120SC



EXTERIOR VIEW OF HINGE



CRAFTED ILI HANDLE WITH INTEGRATED ROBE HOOK FEATURE






























#### **BABY ILI**

The Baby ILI collection is just 1800mm high, making it the ideal solution for loft conversions, low and sloping ceilings.







#### **BIFOLD DOOR** – SIZE OPTIONS

PRODUCT DESCRIPTION	ADJUSTMEI MIN	NT SIZE MAX	ACCESS	CODE
Bifold Door 700mm	650mm	700mm	472mm	ILI180BF70SC
Bifold Door 800mm	750mm	800mm	512mm	ILI180BF80SC
Bifold Door 900mm	850mm	900mm	571mm	ILI180BF90SC
Bifold Door 1000mm	950mm	1000mm	671mm	ILI180BF100SC

#### **ONE DOOR SLIDING QUADRANT** – SIZE OPTIONS

PRODUCT DESCRIPTION	ADJUSTMEI MIN	MAX	ACCESS	CODE
One Door Sliding Quadrant 800mm	770mm	795mm	436mm	ILI180COQ80SC
One Door Sliding Quadrant 900mm	870mm	895mm	485mm	ILI180COQ90SC

#### **HINGE DOOR** – SIZE OPTIONS

PRODUCT DESCRIPTION	ADJUSTMEN MIN	T SIZE MAX	ACCESS	CODE
Hinge Door 800mm	750mm	800mm	640mm	ILI 80HD80SC
Hinge Door 900mm	850mm	900mm	740mm	ILI 80HD90SC

#### **SLIDING DOOR** – SIZE OPTIONS

PRODUCT DESCRIPTION	ADJUSTMEN MIN	T SIZE MAX	ACCESS	CODE
Sliding Door 1200mm	1150mm	1200mm	470mm	ILI180SA120SC

#### **SIDE PANEL** – SIZE OPTIONS

PRODUCT DESCRIPTION	ADJUSTMENT SIZE MIN MAX	CODE
Side Panel 700mm	665mm 690mm	ILI180SP70SC
Side Panel 800mm	765mm 790mm	ILI180SP80SC
Side Panel 900mm	865mm 890mm	ILI180SP90SC
Side Panel 1000mm	965mm 990mm	ILI180SP100SC



























# DESIGNED FOR LIFE



SINCE 1952

flair



Founded in County Cavan in 1952, Flair have built up a trusted reputation as a specialist in the production of quality shower doors and bath screens. Our reputation has stood the test of time, making us the oldest manufacturer of our kind in Ireland. We are proud to be a brand of choice for customers.

With an unwavering commitment to customer care, Flair combine lifelong knowledge and expertise with advanced production techniques. We offer award winning designs that bring a new sense of enrichment to the bathroom and enjoyment to our customers.

The perfect blend of function and form. Designed for life.





AWARD WINNING PRODUCT DESIGN

26

#### **QUALITY GUARANTEED**

#### At Flair we have an unwavering commitment to product quality

All ILI Shower Doors are CE approved and quality tested to EN 14428:2015+A1:2018 - Shower enclosures - Functional requirements and test methods BS EN 14428:2015+A1:2018 - Shower enclosures - Functional requirements and test methods.

ILI Shower Enclosures have been subject to lifetime shower door cycle testing consisting of 40,000 functional cycles, water tests, impact tests and corrosion tests for all components.

ILI Doors are rigorously tested to ensure that they meet the highest possible industry standards.

Transportation testing is also conducted so that the ILI product arrives to our customer in the best possible condition.

#### INSTALLATION

Full installation instructions are provided with each ILI product to ensure correct installation. ILI Shower Doors and Side Panels are adjustable between the dimensions stated. All dimensions are approximate.

#### ILI Lifetime Guarantee

ILI Shower Doors are covered by a lifetime guarantee against manufacturer defect. This guarantee is valid on the condition that goods are installed and maintained in accordance with the products fitting instructions and best practices. "Note: Non glass and detachable parts such as rollers, seals, door dampeners and cover caps are subject to normal wear and tear during usage and are under statutory guarantee for 2 years from time of purchase.

We ask our customers to register their guarantee online at www.flairshowers.com or return the guarantee card that comes with every ILI door.

#### Aftersales & Spare Parts service

Flair is 100% committed to customer service excellence. We carry a full range of spare parts for each of our product ranges and have dedicated aftersales representatives to deal with any issues you may have.

If you would like to talk to our customer aftercare team, please contact us on +353 42 966 8000.

#### **CONDITIONS OF SALE**

Unless otherwise stated, all price quotations are subject to acceptance within 30 days of date of issue.

Other than in the case of faulty goods / incorrect despatch, Flair will not accept the return of any product.

AS PART OF OUR
CONTINUING POLICY OF
PRODUCT IMPROVEMENT,
WE RESERVE THE RIGHT TO
AMEND SPECIFICATIONS,
COLOURS AND PRICES
WITHOUT PRIOR NOTICE.


\*Errors and Omissions Exempt.











#### STERLING / OCTOBER 2022

### DESIGNED FOR LIFE



















FLAIRSHOWERS.COM .

